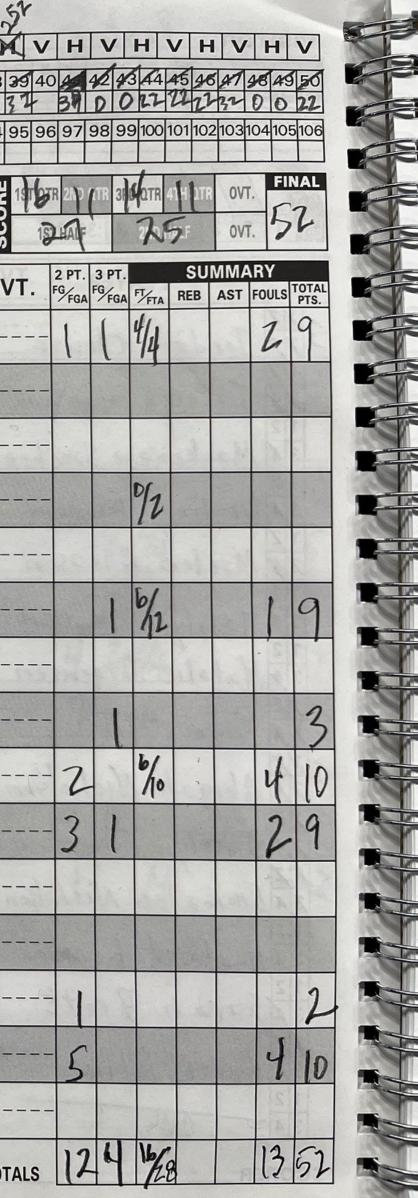
VISITOR Plainview	REDCOACH	White	PL	AYED AT	Devaney		DATE 2	-28-	202	24
RUNNING SCORE 1 2 3 2 2 8	7 8 9 10 11 12 18	14 16 16 12 18 18 2	Q 21 28 23 24	25 28 27 28 29 3	0 34 32 33 34 35 36	37 38 39 40	41 42 43	44 45 46	34748	495
PLAYER SCORING 5 15725 51 52 53 54 55 56 57 58 59 60 61 62										
		10 11 12 13 14 13 1	077787980	51 82 83 84 85 8	5878889909192	93 94 95 96	97 98 991	00101102	103104	10510
HEAVES HAVE	TEAM FOULS 1	2 3 4 5 6 7 8 9	10 TECHNICAL FOULS	TEAM FOULS	2 3 4 5 6 7 8 9	10 🗄 🗞	70	TE a	OVT.	FINAL
	2nd Quarter 02	0	COACH T1 T2	3rd Quarter 8	52340 16/2/24 4/23 4/24/25	•				3
	1st Half		OTHER T1 T2	2nd Half		N N	5 1	2	0VT.	
POS ATRS PLAYER	NO 1ST QUARTE	R 2ND QUARTER	FOULS	SECON		OVT.	PT. 3 PT. FGA FGFGA TH	SUN A REB A	AST FOUL	S TOTAL
12 Duran Hundich	2		P1 P2 P3 P4							P15.
3 Avery Hardisty		1000	P5 T1 T2							
SX Abbie Kromarek	5200	-)1:200	6 P5 T1 T2	20	.J		3 3			9
			P1 P2 P3 P4		1					
Addie Hodson	10	/-Jf	P5 T1 T2	/-	·J/					
	12 08 2	2	P1 P2 P3 P4	22/	22	/	0 1/2			13
Star Teya Boyer	14		5 P5 T1 T2			(0 12	-		15
12 3 A Emma Sauser	14		P1 P2 P3 P4 P5 T1 T2							
	-20	$\left(\left(\right) \right)$	A1 1/2 P3 P4							0
S Madelynn Dougler	15-1-8-	+	2 P5 T1 T2	()	(0)					2
1 2	00	/	P1 P2 P3 P4							
	20		P5 T1 T2						_	
12 Kenzie Doern	22		P1 P2 P3 P4 P5 T1 T2		1					
AND REAL PROPERTY.	- /	100	K KAN		2		0/		18	0
Sta Brooke Rafert	23		P\$5 T1 T2		//-		9/2		13	2
	0.1		P1 R2 P3 P4		/					
Marque Albin	24		P5 T1 T2		10					
Peighton Arlt	32'		2 P5 T1 T2].3(5
Pergnion Firic			P1 P2 P3 P4							-
Riley Miller	4.0		P5 T1 T2	{	J					
12			P1 P2 P3 P4]					
34			P5 T1 T2						-	
1234			P1 P2 P3 P4 P5 T1 T2		J					
			P5 11 12 P1 P2 P3 P4						++	
1 2 3 4		 1	<p5 t1="" t2<="" td=""><td></td><td></td><td></td><td></td><td></td><td></td><td></td></p5>							
3 4				100 FC-11	FT%	TOTALS	1 /8			31
SCORER	TIMER	1000	TURNOV	:HS FG%	F170	2	F 3 4			

HOME	Junot WH	TR	N.	lieceleic		CIRCLE FIRST	n. We and us	61355 Sa	1.2	24	NY N	√Н	VH	IV
RUNNING S	CORE 1 2 3 1 5 16 1	7 1/2	9 00 11 12 73 14	15 16 17 78 19 20	21 22 23 24 2	POSSESSION	31 22 33 34 35 36	38 38 39	10 41	42 2	344	45 46	47 48 4	49 50
51 52 53 54	55 56 57 58 59 60 61 62 6	3 64	65 66 67 68 69 70	71 72 73 74 75 76	77 78 79 80 8	12 14 14 04	87 88 89 90 91 92	93 94 95 1	96 97	98 9	41 P	101 102 1	10310410	05106
														INAL
	3 4 5 6 :30 :30		1st Quarter 14 0 5 2nd Quarter 14 0 5	4 5 6 7 8 9 10	COACH T1 T2	3rd Quarter 2472 4th Quarter	2 3 4 5 6 7 8 9		20		100	2	OVT. OVT.	46
	PLAYER	NO.	1st Half 1ST QUARTER		FOULS	2nd Half 3RD QUARTER		OVT.	2 PT.	3 PT.		SUM	MARY	TOTAL
POS MALVES		NO.	FIRST	HALF	P1 P2 P3 P4	SECON		001.	FG/FGJ	FG/FGA	17	REB A	ST FOULS	PTS.
J. Ja	ylin Geisen	D			P5 T1 T2		1.000				1/2		1	1
12 H	ally Wieseler	3]	P1 P2 P3 P4 P5 T1 T2)	100 7		-		1/2			1
NX		i			P5 T1 T2 P1 P2 P3 P4	/					-			
3 A COL	utney Pinkelman	4			P5 T1 T2	/			-		_	_	_	
SMM	Yrah Sudbeck	5		3 /	P5 T1 T2		J/		-					3
	llison Wieseler			3 (1)	P2 P3 P4	(12)			_	1				2
		10.		(4) 3	P5 T1 T2	(12)	$- \bigcirc$			L.		-		2
34 K	iera Heimes	11			P5 T1 T2		1		-				1	
SKK	nna Oligmuelle	12	222	22-2		2202	0_0_		9		13			19
			22	12	P5 T1 T2	00			2		01			,
OKK	inslee Heimes	15	*	6	P5 T1 T2				2		12			6
SKAKA	yla Pinkelman	14		1	P4 R2 P3 P4 P5 T1 T2	00000	<i>+</i> }		-		4/			U
	nika Heimes	21]]	P1 P2 P3 P4		/				/-			
		01			P5 T1 T2 P1 P2 P3 P4	/								
34 10	iva Sudbeck	20	/]/-	P5 T1 T2	/	J							
12	rdan Foxhoven	23		J/	P1 P2 P3 P4									
			1	00	P5 T1 T2	2	0022				21			
	za lange	24			P5 T1 T2		J090		3		34			8
	sabelle Heimes	32		J	P1 P2 P3 P4 P5 T1 T2	0.0	J				1/2			1
1 2 1 2 1 2 3 4]	P1 P2 P3 P4						4			1
	P 11 - 11	6	A.		P5 T1 T2									
OFFICIAL	s (by Emal, blin	Sug	edway Marty	kreel	TURNOVER	S FG%	FT%	TOTALS	IS	2	2/9		1	46
	,		/						30	6	lo		1	

		0	WHITE		100	29 3 mit.	3.040	12:24.08	
HOME Falls City Sacred	HONGCOACH	Santo		CIRCLE FIRST POSSESSION	HOME VIS DA V	AXAD	6 JA	XXX	HVHV
RUMMING CO.	7 8 9 10 11 12	1475167718 pg 20	22222	5 26 27 20 29 30	31 32 33 34 35 3	36 37 38 39	40 41 4	2 43 44 45	46 47 48 49 50
- SCORING DAVID 12	7 2 9 10 11 12	2 14 10 10	5 1255	100000					
51 52 53 54 55 56 57 58 59 60 61 62	63 64 65 66 67 68 6	69 70 71 72 73 74 75 7	6 77 78 79 80 8	1 82 83 84 85 86	87 88 89 90 91 9	93 94 95	96 97 9	8 99 100 101 1	02103104105106
									FINAL
A CONTRACTOR	TEAM FOULS 1 1st Quarter	23456789	10 TECHNICAL FOULS	TEAM FOULS 1 2 3rd Quarter 12-0	3 4 5 6 7 8	9 10 2 15/	STR 9	E 3BOTR TT	001.
	2nd Quarter	00/00-	COACH T1 T2 OTHER T1 T2	4th Quarter 10 2	3 4 5 6 7 8	<u> </u>	ISTER	15	OVT. 30
	1st Half			and the second			U .	DT S	UMMARY
POS ATRS PLAYER	NO 1ST QUAR	ITER _ _ 2 <u>ND QUARTER</u>	FOULS	<u>3RD QUARTER</u> SECOND		OVT.	FG FGA	G PT. SI	AST FOULS TOTAL
			P2 P3 P4	QON	0.0 00			3/6	3
Makinley Scholl	00		P5 T1 T2					16	2
Ster Aveni Santo	03		PO2 R3 P4		0.0			19/2	3
Avery Santo	2	/	3 P5 T1 T2	/)			114	
Dorothy Crouse	3 002	. / J /	P1 P2 P3 P4	/	J/		- 1	0/2	2
12			2 P5 T1 T2 P1 P2 P3 P4					10	4
34 Brookelyn Bebermer 12 * injured	pr 4	·/	P5 T1 T2		J		-		
12 A Finiture			P1 P2 P3 P4	(2)	T (A)				
34 Sadie Tisde	5	5 6	P5 T1 T2	{					
34 Sadie Tisdel Sa Daycee with	10	2 1 1 2	PK P3 P4	221	0.0		2	1/2	F
12 Daycee With			P5 T1 T2	<u> </u>			L	12	Þ
34 Alise Reschke		J	P1 P2 P3 P4				_		
	12 00	22200	P5 T1 T2		/			0.	
S Jentry Lechtenber	12 00		0 P5 T1 T2	<u>×</u> /	J		5	2/4	12
10			P1 P2 P3 P4						
34 Emily Tubbs	16	//	P5 T1 T2		J X-				
StallieJones	35	/	P2 P3 P4	2	Q.O.2		0	11/2	5
			P5 T1 T2				4	12	5
1 2 3 4			P1 P2 P3 P4				_		
1 2			P5 T1 T2 P1 P2 P3 P4		a and a second second				
34			P5 T1 T2				-		
1 2			P1 P2 P3 P4						
3 4			P5 T1 T2						
1 2 3 4 1 2 3 4 3 4			P1 P2 P3 P4						
3 4			P5 T1 T2						
			P1 P2 P3 P4						
			6 P5 T1 T2						201 16 16
OFFICIALS Hayal H	eland	1000	TURNOVER	S FG%	FT%	TOTALS	D	1 7/2	30
V						TOTALS	20	<u>1 1 1 1 1 1 1 1 1 1 1 1 1 1 1 1 1 1 1 </u>	

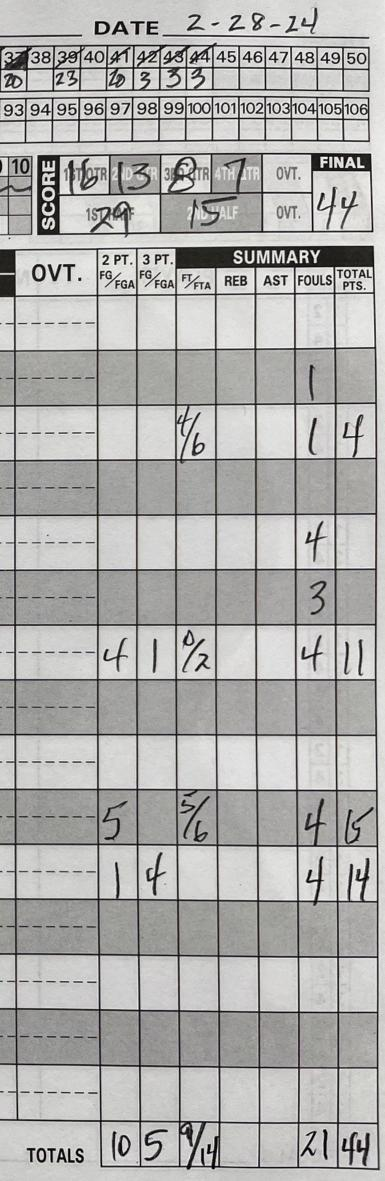
VISIT	OR Humphrey St. Fra	nci	COACH B	eichmuth	BLUE	YED AT	evaney		14 424	DAT	2-2	8-2	024	
RUNNIN	G SCORE 1 2 3 4 5 6 7 SCORING 50 70 70	X	× 10 × × 13 ×	15 16 17 18 19 20	22 23 24 2	5 26 27 28 29 30	031323334	35 36 3	7 38 39 4	0 41 4	2 43 44 4	5 46 4	7 48 49	9 50
51 52 53	3 54 55 56 57 58 59 60 61 62 6	3 64	65 66 67 68 69 70							6979	B 99 100 10	01 102 10	310410	5106
WF 1	2 3 4 5 6 :30 :30		IEAM FOULS 1 2 3 1st Quarter 1 2 0 2nd Quarter 1 4 4 1st Half 1 1 1	71 72 73 74 75 76 4 5 6 7 8 9 10 20	D TECHNICAL FOULS COACH T1 T2 OTHER T1 T2	TEAM FOULS 1 3rd Quarter 30 4th Quarter 50 2nd Half	2 3 4 5 6 H 3 30 24 50	7 8 9		3	320TR F	100203000	DVT. FI	NAL
POS ATRS	PLAYER	NO.	1ST_QUARTER FIRST		FOULS	3RD QUARTER			OVT.	2 PT. 3 FG/FGA	PT. FGA FT/FTA	SUMM REB AS	IARY T FOULS	TOTAL PTS.
X X	Alexis Kuchar	3			P5 T1 T2									
N N N	KaliJarosz	4	2	100	P1 P2 P3 P4 P5 T1 T2	2				2	1/2			5
1 2 3 4	Grace Foster	5	/]	P1 P2 P3 P4 P5 T1 T2	/-)		, 51				
1 2 3 4	Anna Stricklin	10		I	P1 P2 P3 P4 P5 T1 T2							5 10	1	
	Emma Classen	12	(-0)		P2 P3 P4 P5 T1 T2		/	/	-,	-	17			
C MARK	Karby Kessler	IL.		(2)	P5 T1 T2					1	nI	. C		2.
2 2	Ava Hastreiter	20	2		P1 P2 P3 P4 P5 T1 T2	-(2)		2		- 1				2
12	Grace McPhillips	27		J	P1 P2 P3 P4 P5 T1 T2	<u> </u>])						
	Nyla Kessler	24			P5 T1 T2		3				(13. y . 1		3
	Javda Knings	30	2	2	P5 T1 T2					-				2
	Courtney Eisenmann	32		l	P1 P2 P3 P4 P5 T1 T2	{					01			
32	whitney Wegener	40	<u>&0</u>]	P5 T1 T2		@.Q	-6			3/4			3
	Isabel Preister	50	2	2-00	P5 T1 T2					- 2	9/2			4
12]	P1 P2 P3 P4 P5 T1 T2									
1234] 	P1 P2 P3 P4 P5 T1 T2					-	1 4/			21
SCORE	R	m	TIMER	12	TURNOV	ERS FG%	FT%	<u> </u>	TOTALS	14	1 1/8	3	47 5.35	2

W HOME Howells-Dodge	PERSO	Polacel	CIRCLE FIRS	TRANS BUT ST
RUNNING SCORE 1 Z 3 A 5 6		14 15 17 18 19 20	21 22 23 24 25 26 2 28 29	N 31 22 33 24 35 36 27 38 3 3 3 4 35 36 27 38 3 3 4 3 5 36 37 38 3
PLAYER SCORING 623237 51 82 53 54 55 56 57 58 59 60 61 62	B4 F4 51 52 63 64 65 66 67 68 69		52 0 52 12 32 77 78 79 80 81 82 83 84 85	
With A A A A A A A A A A A A A A A A A A A	TEAM FOULS 1	2 3 4 5 6 7 8 9 1		
Image: Non-state Image: Non-state<	1st Quarter γ 2nd Quarter φ 1st Half β		OCACILITA TO 3rd Quarter	0 22 3482 000
POS HALVES PLAYER	NOFIR			— —'— — — — — — ()V
SAK Brichacek	<u> </u>	32	BC P2 P3 P4	2
12 11 0 1	(0		P5 T1 T2 P1 P2 P3 P4	
	0		P5 T1 T2 P1 P2 P3 P4	
34] Wegner	14		P5 T1 T2 P1 P2 P3 P4	
5 74 N Pieper	14		P5 T1 T2	00
34 B Koliha	20		P1 P2 P3 P4 P5 T1 T2	
534 J Bayer	72 3	10.0	P5 T1 T2	00000
12 34 B Pars	24		P1 P2 P3 P4	
1 0	30		P5 T1 T2 P1 P2 P3 P4 3	
84T Steffensmeier			P5 T1 T2 昇1 R2 F38 R4	
574 J Ratzlaff	32	0-0	P5 T1 T2 P7	0.00
# P Becker	34		P# Rg2 P3 P4 ルンン P5 T1 T2	<u> </u>
12 34 A Brape	40		P1 P2 P3 P4	
12 \$4 A Noyd	42		P1 P2 P3 P4	
12	44		P5 T1 T2 P1 P2 P3 P4	
34 M Sindelar	21/2/	22/	P5 T1 T2 P7 P2 P3 R4	
ZBAK Throener	52		P5 T1 T2	
34		alt(P1 P2 P3 P4 P5 T1 T2	-/ \
OFFICIALS Cattar, His	, Hejer			6 FT% TOTA

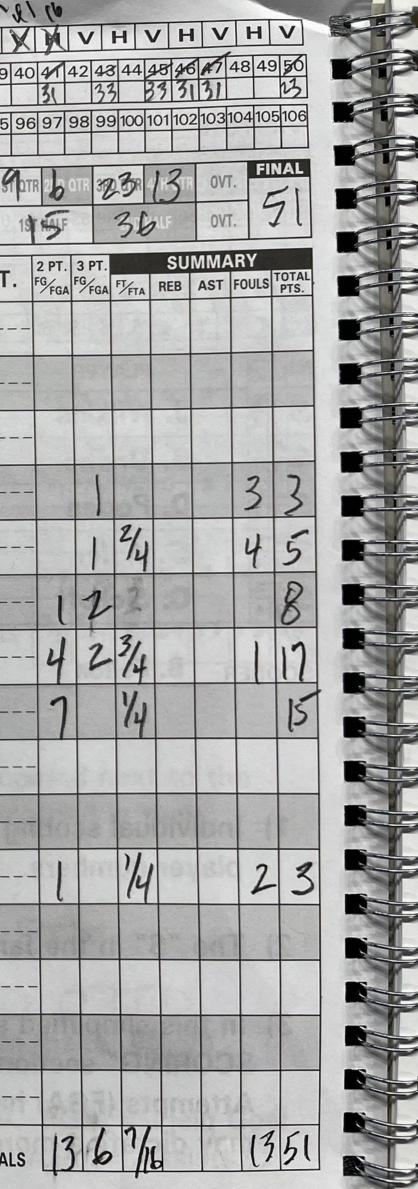


	B VISITOR	Sandhills The	ford co.	ACH Ande	rson	PLAYED	ат	BA
0		ORE X 1 3 4 5 6	7 8 8 10 11 73 20 12	12 13 14 15 1 17 1	18 19 20 21 22 2 112 20		28 22 30 3	1 32 33 34 35 36 3 23 20 2
P		55 56 57 58 59 60 61 62					84 85 86 8	
		2 12 23	TEAM FOU 1st Quarte	er 511-	7 8 9 10 TECHNICA	T1 T2 3rd Qua	arter 5 11 2	3 4 5 6 7 8 9
P		B M B 30:30	2nd Quart 1st Half	The second secon	OTHER	T1 T2 4th Qua T1 T2 2nd H	CONTRACTOR DESCRIPTION OF ADDRESS OF	0 20 23
		PLAYER	NO 1ST	QUARTER 2ND Q FIRST HALF	UARTER FOU	S	QUARTER	4 <u>TH_QUARTER</u>
	12	1 1 1	A		P1 P2			
	346	Martindale	0			T1 T2		
	XX C	Teshon	2			T1 T2		
1	12 1		1		PT P2			
1	BA A	Clark	3	00		T1 T2		1-10-0
anteres.	12	[av	4		P1 P2			
	34 K	Cox	1			T1 T2		
	SZAK	Haske	5		P1 82	T1 T2		
	177				Dri Pt	The Course of th		
all and a	STA A	Fetty	11		P5	T1 T2		
	(12)	Dahlberg	17 224	32	RØ1 RØ2			
	12				P5 P1 P2	T1 T2 0-0		
	34 K	Licking	(3			T1 T2		/
	12		1		P1 P2	Characterization and the second		
	34 +	Dimmitt	4		Residences and residences and an according to	T1 T2		
	STED	Horke	20 2	22				2
8			-0	3		T1 T2 J-1 (2
	5 AAJ	Dimmitt	23 5-2-	/		T1 T2		
	12	1	24		P1 P2			
0	34 W	Rosmussen	21			T1 T2		
6	12				P1 P2			
6	12				P5 P1 P2	T1 T2	1	A
Ka	34			b) / F/		T1 T2	A	7-7
TTTTTTTT	12				P1 P2	P3 P4 ($\sum_{i=1}^{i}$	
0	34				P5	T1 T2	/	
9	SCORER_	1 214	TIMER	213 848	TIP	URNOVERS	FG%	FT%

Star La La



	Overton COACH Bergman								CIRCLE	FIRS	T MAA	til Mare	6132F	No.	1 Her	4) 12
		-			10201	1/22	2012	-	POSSE	28 29	30 3/	132 3:	3 34 3	5 30 37	37 39	40 41 4
RUNNING S	OBING 23 37	7 8	10 11 12 13 14 35 21 45	31 2322	3(1	55	31	51	55	11	2		0	177		
51 52 53 54	4 55 56 57 58 59 60 61 62 6	63 64	65 66 67 68 69 70	71 72 73 74	75 76	77 78	798	30 8 ⁻	1 82 83	84 85	86 87	7 88 8	9 90 9	1 92 93	3 94 95	96 97 9
24																
HE Y			TEAM FOULS 1 2 3 1st Quarter 11 49 1		8 9 10		NICAL F		TEAM F 3rd Qua	The second se	A DOWNER OF	5 4 5	6/	891		DTR 6
	3 4 1 12 :30 :30		2nd Quarter 2332	3311~		OTH	CH T1 ER T1	T2	4th Qua 2nd H		3				SC -	15 HALF
			1st Half 1ST QUARTER	2ND QU	ARTER				OF BACKLAS	QUART	ER	4TH	QUAR	TER		2 PT.
POS OTRS	PLAYER	NO.			<u> </u>	F	OUL	S		SECO	'	HAL			OVT	• FG/FGA
1/2		1		1			P2 P3			f				!		
3A Dr	zelyn Florell					P5	T1	T2								
1721	In M.C.d.	3		Jf-		DE I		PA T2					·f-			
10440	lygen Micharter	0				P5	P2 P3	R P4		1				2 1 3	100 - 100 - 100	
34 14	1/2 Elfaren	5				P5	1	T2								
112	10 0 11 1 0		The second second		2012		PZ PX	Contraction of the	3			and the		8		
7 74 (~)	racyn Luther	11				P5	T1	I T2			and the second		- and the		Real Providence	
112	hlun Florell	23				X	RX			-+		3				
7 \$ A 19	hlyn Pletti	4	4	1	Pro - 12	P5	T1	1 T2	20			D-0		1		
12 D.	in Raise	25				P1 P5		3 P4 1 T2	32	-+						1
and the second sec	15y Rym			23					22	2		3		1		1
5 72	lee Ryan	31		0-0		P5	C-10.00	1 T2	100		1705		2	-1		4
112	100 11 101		222				P2 P3	_				22	•	1		- 1
SBANJ	talle Wood	33		0-D		P5		1 T2		1			/	/		
12		NI	1	Jane 1.		-	P2 P3	or the state of	CORRECTION OF THE OWNER			<u> </u>				
342	le McCarfer	91		Part and a	12.2013	P5		1 T2	the second s			1				
12	nity Cowett	43				P1	P2 P3	1 T2	75hT		107f			1038	1 23 7	
3 / 1	nity Cowett	1-	,		nn pr	Contra Co	PP P:	_	v	13.	ne: 2	mul	1	1 94	Nr.2.	
34 -1	ocen Hughes	45	al	101		P5		1 T2								[
12	oter ment					P1	P2 P3	3 P4	3020				1			
34	quality	in sta		autoo/1	518	P5	and the second second	1 T2		1	332	areas Second	17(1)[]	1000	Carl -	-1
12							P2 P	States in the second second				J	+			
34	and the second second	10000		In	THE S	P5	P2 P	1 T2	_	1	100 1 1 1 1 1 1 1 1 1 1 1 1 1 1 1 1 1 1	1.424.75		2 83.8%	21072	123 444
12					7	P5	TRANSPORTED BY	1 T2	and the second se	1		J				
1 2				TIV	7/	Contraction of the local distance of the loc	P2 P			AA)	1/	>0	/		-
34	Provide antosoa	DA.B				P5	_	1 T2		5	/		Tra	1)	P.P.K.	17 8
OFFICIAI	s they former	1	anos Maree	Jon In	late	9.0	TURN	NOVE	RS	FG%	/6	FT	%	/	TOTA	LS 13
STICA		1 5	and a south of								1					- 42



-	VISIT	OR	Paxton	hand		_ СОАСН							D AT	and the second second	1	DBA	A 40.00 A
		IG SCORE R SCORING	the second se	494	181	2 10 11 12 K		16 17 18			2 % 24 : W	25 26 3	27 28 3	29 30	31 32	33 34	35 36 3
P	51 52 53	3 54 55 56	57 58 59 6	0 61 62 6	3 64 6	85 66 67 68 69	9 70 71	72 73 74	1 75 76	77 78	79 80	81 82	83 84	85 86	87 88	89 90	91 92 9
	NA N	111	1/4	757		EAM FOULS 1	234	567	8 9 10	1	CAL FOULS	3rd	M FOUL Quarter	2230	34	56	789
		2 3 🏚	B A :30	:30		2nd Quarter 3 1st Half	30 94 34	44-		OTHE	H T1 T2 R T1 T2	401	Quarter d Half	34 3	23	44	
			PLAYER	VT.	NO.	1 <u>ST_QUAR</u> 1 FI	TER RST H	2 <u>ND_QU</u> I A L F	JARTER	FO	ULS	3F		RTER			
	1/3		r clou	ASC	2		f		N	P1 P2 P5	7 P8 P4		(]		-1
	Z	NAMES OF STREET	gh Hor		3		2			The Contraction of the Contract	2 R 2 P4	1		+	2	2	
	12								<u>M</u>	P1 P2	2 P3 P4	4]		+
	12		MZIC SI		1				10	Cont Contractor Contractor	T1 T2 2 P3 P4	4		1]		
	17		y Floo		10				<u>\</u>	P5 #1 P2	T1 T2						
	X 4 1 2	No. of the other states of the second	e Gle:	oson	12				K	P5	T1 T2	STAT OF TAXABLE PARTY O					
	34	Madely	inn Me		14					P5	T1 T2 2 P3 P4						
	34	Natali	e Jorge	nsen	20			1	2	P5	T1 T2	2					
	SZA	Ella	Fote		22		Contraction of the second s	to to	5 .	P5	T1 T	2		<u>}</u>	J		
	525	A6192	le Nich	iolson	24			3	<u>a </u>	P5	2 P3 P4 T1 T	2	/				
	12		in Jurge		1 Carlos and					P1 P2	2 23						<i>f</i>
11			lec Ni			2	ī		<u>a</u>	PT P						f	
	12	Contraction Designed	igh Kra		40				\	COMPANY OF THE OWNER.	2 P3 P T1 T						
100	The second secon	A second s	h Bro		42						2 P3 P T1 T	4					
J.J	12	NEW CONTRACTOR			ify			2	/	PL P	2 R8 P	4	1-0				
	3 4		flin	<u>N</u>	49	n	21	20 (T1 T 2 P3 P	4_(_	-6	\rightarrow		(4	
	34	<u> </u>	A			a		17	3>	P5	T1 T						
	SCOR			TALS	<u>07</u>			C	285	MOM910	TURNO	OVERS		_ FG% _		_ FT%	

